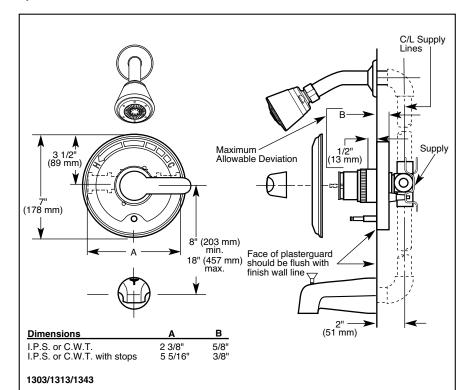
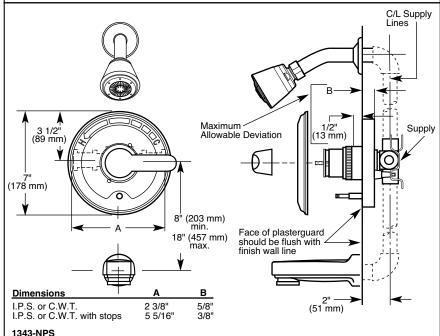


Submitted Model No.: Specific Features: \_





# **⚠** DELTA.

# BATH MIXING **VALVES**

- Valve Only (1303 Series)
- Tub Only (1313 Series)
- Shower Only (1323 Series)
- Tub/Shower (1343 Series)
- Single Handle
- Monitor® with Scald-Guard® Valve
- Pressure Balance
- Temperature Only Controlled with Handle







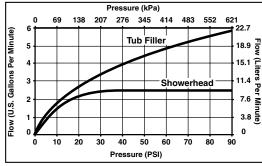
d to US and Car

## **COMPLIES WITH:**

- ASME A112.18.1M-1996
- ASSE 1016-1996
- CSA B125-93
- Showerhead GSA A-A-240 Indicates ADA compliance to
- Indicates ADA COMPINION CABO/ANSI A117.1-1992
- ASSE Seal Authorized ■ City of L.A. approved
- CSA Certified
- IAPMO Listed

### STANDARD SPECIFICATIONS:

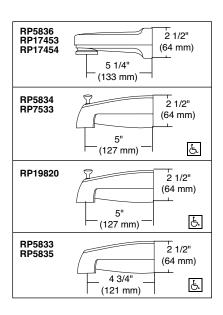
- Pressure balanced single handle bath mixing valve.
- Requires 1 1/2" (38 mm) wall cavity.
- Back-to-back installation capability.
- Solid brass fabricated body.
- Lever handle.
- Monitor® with Scald-Guard® valve. Maintains a balanced pressure of hot and cold water even when a valve is turned on or off elsewhere in the system.
- Temperature only controlled with handle.
- Field adjustable to limit handle rotation into hot water zone.
- 120° maximum handle rotation.
- All parts shall be replaceable from the front of the valve.

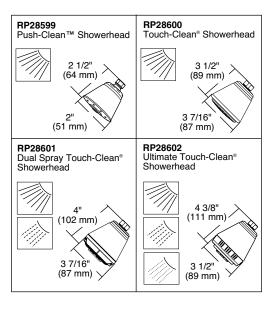


Standard Features	1303	1303-C	1303-CWS	1303-WS	1313	1313-C	1323	1323-C	1323-CWS	1323-WS	1343	1343-C	1343-CWS	1343-WS	1343-CNPS	1343-NPS
Washerless	<b>*</b>	•	<b>♦</b>	<b>♦</b>	•	<b>♦</b>	<b>♦</b>	<b>♦</b>	<b>♦</b>	<b>♦</b>	<b>♦</b>	•	<b>♦</b>	<b>♦</b>	•	•
Scald-Guard® Valve	<b>*</b>	•	•	•	•	<b>•</b>	•	<b>♦</b>	<b>♦</b>	<b>♦</b>	•	•	•	•	•	•
Back-to-Back Installation	<b>*</b>	<b>♦</b>	•	<b>♦</b>	<b>•</b>	<b>•</b>	•	<b>♦</b>	<b>♦</b>	<b>♦</b>	•	•	•	•	<b>♦</b>	<b>♦</b>
1/2" I.P.S. Inlets and Outlets	<b>*</b>			•	•		•			•	•			<b>♦</b>		<b>♦</b>
1/2" C.W.T. Sweat Inlets and Outlets		<b>♦</b>	•			•		<b>♦</b>	<b>*</b>			•	•		<b>♦</b>	
Replaceable Cartridge	<b>*</b>	<b>♦</b>	•	•	<b>•</b>	•	•	<b>♦</b>	•	•	•	•	•	•	<b>♦</b>	<b>♦</b>
Adjustable Rotational Limit Stop	<b>*</b>	<b>♦</b>	•	•	•	•	•	<b>♦</b>	•	•	•	•	<b>♦</b>	•	<b>♦</b>	<b>♦</b>
Metal Lever Handle	Ŀ	Ė	Ŀ	占	Ŀ	Ŀ	Ŀ	Ė	Ė	Ł	Ŀ	Ė	Ŀ	Ł	•	<b>♦</b>
Metal Shower Arm and Flange							•	<b>♦</b>	•	•	•	•	•	•	•	<b>♦</b>
Non-Metallic Push-Clean™ Showerhead/1 Spray Pattern							•	<b>*</b>	<b>*</b>	•	•	•	•	•	•	•
Metal Over-the-Rim Tub Filler					•	•										
Non-Metallic Tub Filler w/Pull-Up Diverter											<b>♦</b>	•	•	•		
Non-Metallic Tub Filler w/Pull-Down Diverter															<b>♦</b>	•
Screwdriver Stops			•	•					<b>♦</b>	<b>♦</b>			•	•		
Chrome Finish	<b>*</b>	•	<b>♦</b>	<b>♦</b>	•	<b>♦</b>	<b>♦</b>	<b>♦</b>	<b>♦</b>	<b>♦</b>	<b>♦</b>	•	<b>♦</b>	<b>♦</b>	•	<b>♦</b>

#### **Available Options for Field Conversion:**

- Screwdriver Stops. Order two RP5876s for I.P.S. or two RP6005s for C.W.T.
- Shower Arm. Order RP6023.
- Shower Flange. Order RP6025.
- Non-metallic Touch-Clean® showerhead/1 spray pattern. Order RP28600.
- Non-metallic Dual Spray Touch-Clean® showerhead/2 spray patterns. Order RP28601.
- Non-metallic Ultimate Touch-Clean® showerhead/3 spray patterns. Order RP28602.
- Brass shower arm diverter for hand shower. Order RP4239.
- Personal hand shower with 24" vertical bar, 60" hose. Order RP7245.
- Personal hand shower with 24" vertical bar, 60" hose, vacuum breaker and wall supply elbow. Order RPW1111HDF.
- Personal hand shower with 60" hose, vacuum breaker and wall supply elbow. Order RPW2222HDF.
- Metallic tub filler with pull-down diverter for 1/2" C.W.T. or 1/2" I.P.S. Order RP17454.
- Non-metallic tub filler with pull-down diverter for 1/2" C.W.T. or 1/2" I.P.S. Order RP17453.
- Non-metallic slip-on tub filler with pull-down diverter for 1/2" C.W.T. Order RP5836.
- Metallic tub filler with pull-up diverter for 1/2" C.W.T or 1/2" I.P.S. Order RP7533.
- Non-metallic tub filler with pull-up diverter for 1/2" C.W.T. or 1/2" I.P.S. Order RP5834.
- Non-metallic slip-on tub filler with pull-up diverter for 1/2" C.W.T. Order RP19820.
- Metallic over-the-rim tub filler for 1/2" I.P.S. Order RP5833.
- Metallic over-the-rim slip-on tub filler for 1/2" C.W.T. Order RP5835.
- Bath waste assemblies and bath accessories also available separately.











Full Spray

Massage Sprav

Soft Aerated Spray



Indianapolis, Indiana 46280 A Division of Masco Corporation of Indiana © 2001 Masco Corporation of Indiana